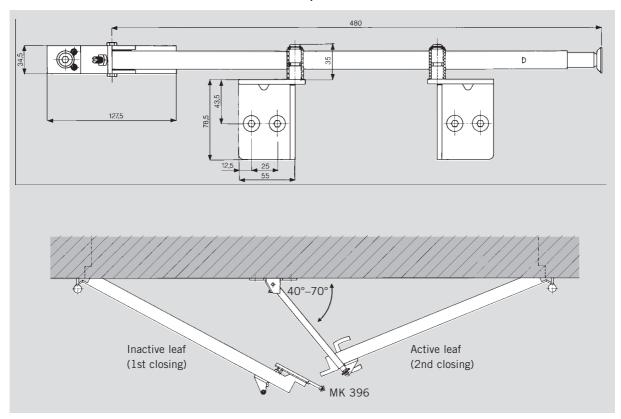




Door co-ordinators

# DORMA SR

## DORMA SR 390 door co-ordinator, surface-installed



The DORMA SR 390 is a thoroughly proven, purely mechanical door co-ordinator for pairs of doors with rebated meeting stiles.

It is fixed to the door frame as a surface unit and is non-handed.

The DORMA SR 390 ensures the correct sequence of door closing.

Certified to ISO 9001.

#### F Approval certification

The DORMA SR 390 is approved by the State Material Testing Authority, Dortmund, in accordance with EN 1158.

It may be used in combination with fire doors for which a corresponding approval certificate has been obtained.

#### Specification text

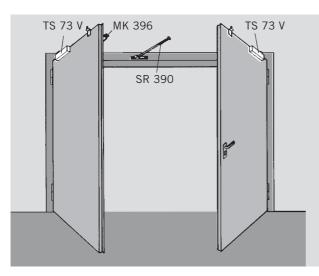
Door co-ordinator, nonhanded, for frame fixing, with integral telescopic shock absorber and adjusting screws for tolerance compensation when installed, including fixing bracket and installation accessories.

Officially approved by the Institute for Building Technology, Berlin, for use with fire doors.

#### Surface finish

□ zinc-plated for steel doors□ zinc-plated and silverplated for timber doors

Make: DORMA SR 390



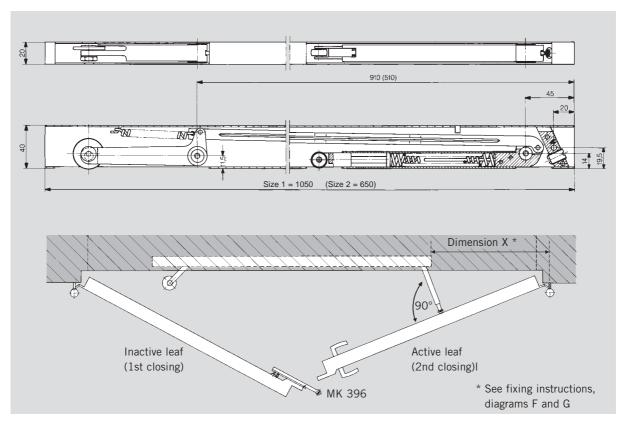
#### Typical installation for the DORMA SR 390 door co-ordinator in combination with a

DORMA door closer (TS 83, TS 73, TS 59) and the DORMA MK 396 carry bar. Also suitable for use in combination with DORMA BTS floor springs.

2 SR, GB



### DORMA SR 392 concealed door co-ordinator



## The DORMA SR 392 is a co-ordinator for pairs of doors with rebated meeting stiles.

It is installed so that it is concealed either in the lintel or below the door frame. It is non-handed and is suitable for combinations of unequal door leaves.

The correct closing sequence of the door leaves is always ensured by the holding arm (active leaf) and the release roller (inactive leaf).

Certified to ISO 9001.

#### F Approval certification

The DORMA SR 392 is approved by the State Material Testing Authority, Dortmund, in accordance with EN 1158.

It may be used in combination with fire doors for which a corresponding approval certificate has been obtained.

#### Specification text

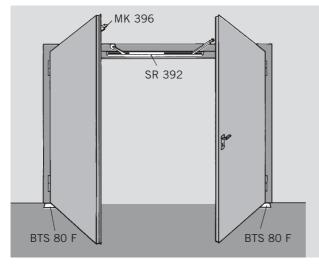
Concealed non-handed door co-ordinator with integral telescopic shock-absorber, screw for adjusting the holding arm and adjusting eccentric-mounted release roller.

Officially approved by the Institute for Building Technology, Berlin, in conjunction with fire doors.

#### Surface finish

- ☐ Size 1 zinc-plated, length 1050 mm (door leaf width greater than 800 mm)
- ☐ Size 2 zinc-plated, length 650 mm (door leaf width less than 800 mm)

Make: DORMA SR 392



#### Typical installation for the DORMA SR 392 door co-ordinator

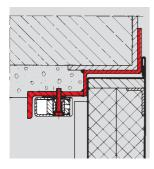
in combination with a DORMA BTS 80 F floor spring and a DORMA MK 396 carry bar. Combination with DORMA door closers (TS 83, TS 73, TS 59) also possible.

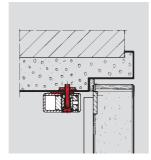
For installation variations and sizes, see page 4

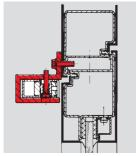
SR, GB

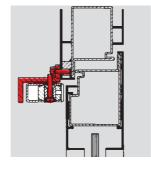


#### Installation examples for the DORMA SR 392 door selectors



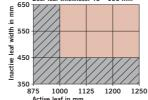




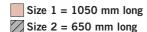


Determining the co-ordinator sizes for different door leaf widths





Door leaf thickness: 40 - 100 mm

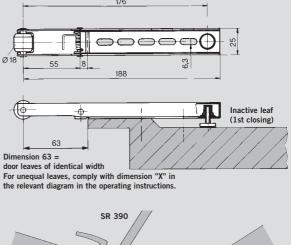


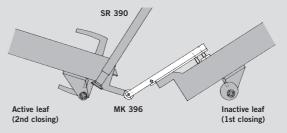


If choice is exactly between 1 and 2 choose 2.

## or leaf thickness: 40 + 50 mm 650

### Carry bar DORMA MK 396

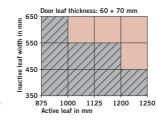


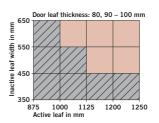


DORMA MK 396 carry bar for double doors in combination with DORMA door co-ordinators.

If a double door is opened at the inactive leaf, the

carry bar mounted on that leaf opens the active leaf far enough for the holding arm of the co-ordinator to ensure the correct closing sequence of the doors.





#### DORMA GmbH + Co. KG **Division Door Control** www.dorma.com

#### Central Europe

DORMA GmbH + Co. KG Breckerfelder Str. 42-48 D-58256 Ennepetal Phone: +49 23 33/7 93-0 +49 23 33/7 93-4 95

#### Australia

DORMA Door Controls Pty. Ltd. 52 Abbott Road Hallam/Victoria 3803 Australia

Phone: +61 3/97 96 35 55 +61 3/97 96 39 55

Emerging Markets DORMA GmbH + Co. KG Breckerfelder Str. 42–48 D-58256 Ennepetal Phone: +49 23 33/7 93-0 Fax: +49 23 33/7 93-495

#### Far East

DORMA Door Controls Pte. Ltd. No. 2 Jalan Terusan, Jurong Singapore 619285 Phone: +65 62 68/76 33 +65 62 65/79 14 Fax:

875 1000 1125 Active leaf in mm

#### France

DORMA France S.A.S Europarc 42/44, rue Eugène Dupuis F-94046 Creteil Cedex Phone: +33 1/41 94 24 00 +33 1/41 94 24 01 Fax:

DORMA Gulf Door Controls FZE Jebel Ali Free Zone, Roundabout 8, Unit VC 02 Dubai, United Arab Emirates Phone: +971 48/83 90 14 +971 48/83 90 15

#### Fax: North America

DORMA Architectural Hardware DORMA Drive, Drawer AC Reamstown, PA 17567 Phone: +1-800-523-8483 +1-800-274-9724 Fax:

#### Scanbalt

DORMA Danmark A/S Sindalvej 6 – 8 DK-261Ó Rødovre Phone: +45 44/54 30 00 Fax: +45 44/94 95 04

#### South Africa

DORMA Door Controls (Pty.) Ltd. Kings Court 4A Mineral Crescent ZA-2000 Crown/Gauteng Johannesburg Phone: +27 11/8 30 02 80 +27 11/8 30 02 91

South America DORMA Sistemas de Controles para Portas Ltda. Av. Piracema, 1400 Centro Empresarial Tambore CEP 06400 Barueri/ São Paulo, Brasil

Phone: +55 11/41 91 32 44 +55 11/41 91 21 93 Fax:

#### South-East Europe

DORMA AUSTRIA GmbH Pebering Strass 22 A-5301 Eugendorf Phone: +43 62 25/2 84 88 +43 62 25/2 84 91 Fax:

#### South Europe DORMA Italiana S.r.I.

Via. A. Canova 44/46 I-20035 Lissone (MI) Phone: +39 039/24 40 31 Fax: +39 039/24 40 33 10 DORMA Ibérica, S.A.

Camino San Martin de la Vega, 4 E-28500 Arganda del Rey (Madrid)

Phone: +34 91/8 75 78 50 +34 91/8 75 78 81

#### UK/Ireland

DORMA UK Ltd. Door Controls Division Wilbury Way GB-Hitchin Hertfordshire SG4 OAB

Phone: +44 14 62/47 76 00 Fax-+44 14 62/47 76 01

